

The Economic Brief



A Periodical Brief Issue of General Administration of Economic and Statistics -Bank of Sudan

Issue N<u>0172</u> Reporting period: 1 -15/9/2004

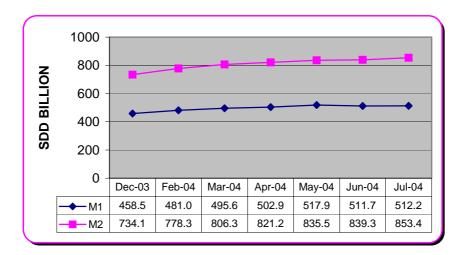
(1) Monetary Indicators*:

(SDD Billion

The indicator	Dec.03	Apr. 04	May. 04	Jun. 04	Jul.04
Broad money	734.1	821.2	835.5	839.3	853.4
Currency with public	240.2	255.6	256.9	254.2	249.5
Demand deposits	218.3	247.3	261.0	257.5	262.6
Quasi money	275.6	318.3	317.5	327.6	341.3
Total assets (liabilities)	789.6	843.4	859.2	904.3	902.6
Total banks finance	294.7	344.6	352.7	358.9	359.3
Total banks deposits	472.7	532.7	548.9	553.9	557.6
Demand deposits/ broad money	29.7%	30.1%	31.2%	30.7%	30.8%
Currency with public/ broad money	32.7%	31.1%	30.8%	30.3%	29.2%
Quazi money/ broad money	37.5%	38.8%	38.0%	39.0%	40.0%
Total banking finance / deposits	62.3%	64.7%	64.3%	64.8%	64.4%

 $^{{\}bf *Excluding\ the\ Agriculture\ ,} {\bf Elgadarif,} {\bf and\ Financial\ Investments\ Banks.}$

(2) Overall Liquidity Position During Dec. 2003- Jul 2004:

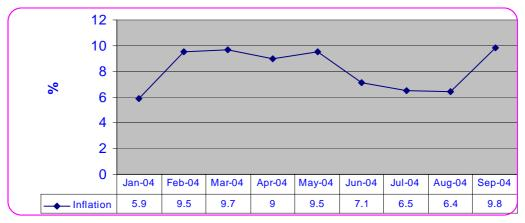


Bank Of Sudan Website: www.sudanbank.org / www.bankofsudan.org Email: research@bankofsudan.org

(3) Inflation rate:

The Inflation rate decreased to 9.8% by the end of the second week of Sep.2004 compared with 6.4% by the end of the second week of Aug 2004.

The Inflation rates by the end of the second week during (Jan.- Sep.2004)



(4)Position of Commercial Banks Deposits*:

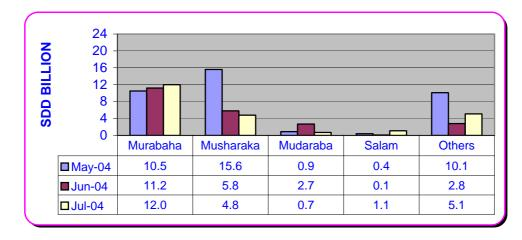
(SDD Billion)

Particulars	15/8/2004 15/9/2			/9/2004
Deposits	Local	Foreign	Local	Foreign
Current	233.0	84.2	248.8	84.2
Saving	30.5	1.5	31.1	1.6
Investment	55.8	118.4	59.0	121.2
Margin on L/Cs - L/Gs	7.0	40.1	7.4	46.8
Others	1.8	0.1	1.8	1.2
Sub total	328.1	244.3	348.1	256.9
Total		572.4	(605.0

^{*} Including resident and nonresident deposits.

(5) Credit Position During The Period 1-15/9/2004:

- (A) Murabaha and Musharaka weighted average rate amounted to 10.8 % and 55.5%.respectively.
- (B) Murabaha profit margins rate ranged between 8.0%(Animal Resources) to 18% (Export Development, Elshamal and Agricultural Bank)
- (C) Musharaka shares ranged between 10 % (Export Development ,Financial investments and Elshamal Islamic Bank) to 90 % (Faisal Islamic Bank)
- (D) Flow of Credit by Mode of Finance During May-Jul.2004:



(E) Commercial Bank's Finance by Sectors During Jul. 2004: (Flow and Position)*:

(SDD Billion)

Sectors	Flow	Percent %	Position	Percent %
Agriculture	6.3	26.5	26.0	10.1
Industry	2.7	11.3	33.8	13.2
Local Trade	5.4	22.7	87.6	34.2
Exports	2.1	8.8	30.3	11.8
Transport and Storage	1.5	6.3	16.2	6.3
Others	5.7	24.4	62.2	24.4
Total	23.7	100.0	1256.	100.0

^{*}In Local currency.

(6) Exchange Rate:

The exchange rate for US Dollar against the Sudanese Dinar in Bank of Sudan, Commercial Banks and Exchange Bureaus as at 15 September.2004 were as follows:

(A) Bank of Sudan:

	(SDD
Buying Rate	257.9
Selling Rate	259.19

(B) Commercial Banks and Exchange Bureaus:

(SDD)

Particulars	Buying	Rate	Selling	Rate	Most Preva	lent Rate
	Higher	Lower	Higher	Lower	Buying	Selling
Commercial Banks	261.3	260.00	262.00	260.70	260.10	260.80
Exchange Bureaus	262.50	261.50	263.30	262.20	261.50	262.20

^{*,} Abu Dhabi Bank registered the highest selling and buying rates. whereas, Blue Nile El Mashrique Bank registered the lowest buying and selling rates.

(7) Trade Balance During Jan - Mar2004:-

(US\$ Million)

()					
Items	Oil Exports	Other Exports	Total Exports	Imports	Trade Balance
2002	1510.8	438.3	1,949.1	2,446.4	-479.3
2003	2047.7	494.5	2,542.2	2,881.9	-339.7
2004	<u>1291.6</u>	<u>377.4</u>	<u>1669.0</u>	1829.3	-160.3
Jan	183.6	57.1	240.7	306.4	-65.7
Feb	204.1	78.0	282.1	215.0	67.1
Mar	178.9	56.8	235.7	347.9	-112.2
Apr	226.4	72.7	299.1	274.1	25.0
May	254.8	56.2	311.0	359.3	-48.3
June	243.8	56.6	300.4	326.6	-26.2

^{*} Amended Figures.

^{*} Emirats Bureau registered the highest buying and selling rates, whereas Alarous, Lera, Argin Bureaus registered the lowest buying and selling rates.

(8) The Foreign Exchange Dealing Room:

(US\$ Million)

Period	Purchases	Sales
1/8 -15/8/2004	24.1	20.6

The Foreign Exchange Dealing Room Summary (2003-2004):

(US\$ Million)

Particulars	1/1-9/8/ 2003	<u>1/1-9/8/ 2004</u>	Change	Percentage %
Purchases	71.6	183.9	112.3	156.8
Sales	436.5	405.2	-31.3	-7.2
Net position	-364.9	-221.3	143.6	-39.4

^{*}The 1st largest seller was Omdurman National Bank (US \$77.2 million, 42 % of total purchases).

(9)Sudanese Oil Exports:

NO. Of Shipment	Date	Quantity *	Price (US \$)**	Value (US \$ Million)	Kind	Imported Country
71/2004	6/9/2004	599,979	30.0	18.0	crude	China
72/2004	3/9/2004	999,963	30.0	30.0	crude	China
75/2004	13/9/2004	1,017,203	30.0	30.5	crude	China

^{*}Quantity of crude oil in Barrel.

(10) Stock Dealing position:

(A) Central Bank Musharaka Certificates (CMCs) during 1/9-15/9/2004

(SDD Billion)

Particulars	No. Of Certificates	Value (SDD Million)
Commercial Banks holdings CMCs at the beginning of the period	10	10
Sold Certificates during the period (+)	0	0
Purchased Certificates during the period (-)	0	0
Commercial Banks Position at the end of the period	10	10

Source: Sudan Financial Services Company

(B) Government Musharaka Certificates (GMCs) As at 15/9/2004:

Particulars	No. Of Certificates	Value (SDD Million)
Certificates Position at 31 /8/2004	160,545	80,272. 5
Issued certificates	0	0
Liquidated certificates	0	0
Position as at 15/9/2004	160,545	80,272. 5

Source: Sudan Financial Services Company

^{*}The 1st largest buyer was Abu Dhabi national Bank, (US \$ 94.3 million 23.3% of total sales).

^{*}The 2nd largest buyer during the period was Tadamon islamic Bank (US \$51.9 million, 12.8% of total dealing room sales).

^{**} Primary prices

^{*}Face value One million Sudanese Dinar

(C) Khartoum Stock Exchange Market (During the period 1-15/8/2004):

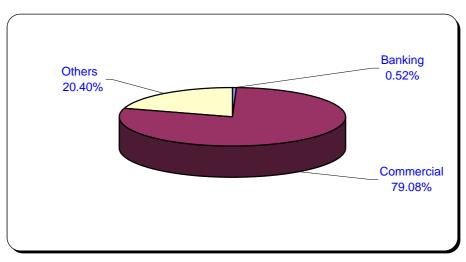
Transactions took place on shares of 10 companies in the banking, commercial and other sectors.

1-Dealing in Shares:

Sector	No. of Shares	Dealing value (SDD Million)	Percentage %	No. of contracts
Banking	2,546,427	8.59	0.52	13
Commercial	274،804,572	1,307.73	79.08	11
Others*	108,841	1,893.63	99.515	72
Total	277,459,840	1,902.85	100.00	96

^{*} Including : Sudanese cinema Co. & Islamic Development Co. & Sudan Telecommunication Company (Sudatel)

Dealing in Shares.



2-Dealing in Investment Fund:

Sector	No. of Shares	Dealing value (SDD Million)	Dealing value (SDD Million)
Government investment fund	1,280	13,1	2

(11) Bank of Sudan Circulars:

General Administration for Banking Control issued the following circulars:

- 1. Circular No(6/2004), dated 7/9/2004, concerning the criterion of rights of the investment depositors.
 - 2- Circular No(7/2004), dated 7/9/2004, concerning the criterion of transparency of profits distribution of Share holders and investment depositors.